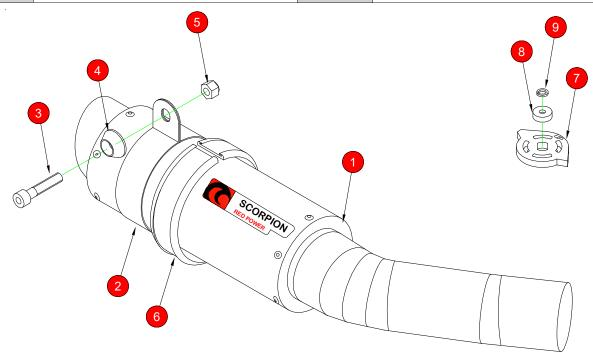


BIKE	KAWASAKI ZX-6R 636	PART NO.	KA-1003
YEAR	2013-18	FIT KITS	Z039.10478
NOTES	Use standard fittings where not supplied Remove standard gasket if fitted.	DB-Killer	SCEXDBK28 - (Type EE)



DO NOT TURN ON BIKE UNTIL INSTALLATION IS COMPLETE AND SERVO WHEEL HAS BE FULLY INSTALLED.

- 225mm RP1-GP Silencer (SC160) with integrated Connecting Pipe (CP583)
- 2 Titanium Silencer Strap (Z028.10013)
- 3 M8 x 40mm Cap Head Bolt (Z017.10076)
- 4 Alloy Bolt Finisher (Z026.20068)
- 5 M8 Nyloc Nut (Z017.10062)
- 6 Square Edge Rubber (Z029.10024)

- 7 ServoWheel (Z007.10955)
- 8 Aluminium Collar (Z026.20045)
- 9 M6 Split Washer (Z017.10027)

E-MARK	BSAU 193a 1990/t3	
ISSUE NO.	05	
DATE	17/10/2018	
AUTHORISED	J.Harkin	
CHECKED		

FITTING INSTRUCTION OVERLEAF





Roy.	DI	OCK	1

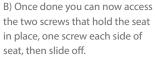
BIKE	KAWASAKI ZX-6R 636	PART NO.	KA-1003
YEAR	2013 - On	FIT KITS	Z039.20478
NOTES	Use standard fittings where not supplied Remove standard gasket if fitted.	FEATURES	

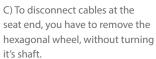
CONTINUED FROM OVERLEAF:











Remove bolt in centre of hexagonal wheel. Support wheel if tight.





D) Remove hexagonal wheel from shaft, retaining OE bolt.

DO NOT TURN SHAFT.

Remove spring clip retaining cable and completely remove the cables.

E) The replacement wheel comes with a aluminium collar that is secured in place with OE bolt and split washer.





G) The repacement wheel will ony fit ONE WAY with letters "UP". In case of difficulty please contact us.

With servo wheel fitted, the loose cables will be removed with rest of exhaust system.



